

RG-RAP6262(G) Reyee Wi-Fi 6 AX1800 Outdoor Omni-directional Access Point

DATASHEET



/ Highlights

- 'UFO' design, a perfect blend of Wi-Fi 6 technology and artwork
- IP68 protection, rock-solid in harsh environments
- Omni-directional coverage with long range
- Easily add extra outdoor Wi-Fi with Reyee Mesh
- Rack-separated mounting design, easily installation on high

Highlight Features





......





Highlight Features

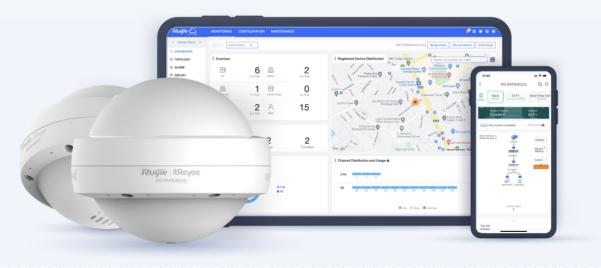


Cloud, Make Your Business Easy

- Remote monitoring
- Remote Wi-Fi management
- Cloud portal authentication

.

■ Wireless intelligent optimization



Specifications

	Basic Feature		
Wi-Fi Standards	Wi-Fi 6 (IEEE 802.11ax) Wi-Fi 5 (IEEE 802.11ac Wave2) Wi-Fi 4(IEEE 802.11n)		
RF Design	2.4 GHz, 2 × 2, MU-MIMO 5 GHz, 2 × 2, MU-MIMO		
Max. Wi-Fi Speed	2.4 GHz: 574 Mbps 5 GHz: 1201 Mbps		
Flash	16M		
Memory	256M		
Antenna	4		
Antenna Type	Built-in Omnidirectional		
Antenna Gain	2.4 GHz: 3 dBi 5 GHz: 4 dBi		
Transmit Power	Frequency bands using and the max EIRP: Note: Country specific restrictions apply European Union & United Kingdom 2400-2483.5 MHz, EIRP≤ 20 dBm 5470-5725 MHz, EIRP≤ 30 dBm United States: 2400-2483.5 MHz, max output power≤30dBm & EIRP ≤ 36 dBm 5150-5250 MHz, max output power≤30dBm & EIRP ≤ 36 dBm 5250-5350 MHz, max output power<20dBm & EIRP ≤ 30 dBm 5470-5725 MHz, max output power<24dBm & EIRP ≤ 30 dBm 5725-5825 MHz, max output power≤30dBm & EIRP ≤ 36 dBm Myanmar: 2400-2483.5 MHz, EIRP ≤ 23 dBm 5725-5825 MHz, EIRP ≤ 30 dBm Thailand: 2.4 GHz to 2.4835 GHz: 20 dBm 5.470 GHz to 5.725 GHz: 30 dBm Indonesia: 2400-2483.5MHz, EIRP ≤ 36 dBm 5725-5825MHz, EIRP ≤ 20 dBm 5150-5350 MHz, EIRP ≤ 23 dBm		
Fixed Ports	2 × 10/100/1000 Base-T		



Software Feature				
WLAN Basic Features				
Recommended Clients	100			
Max. SSIDs	8			
SSID Hiding	~			
Power Adjustment	✓			
Roaming	Layer 2 Roaming Layer 3 Roaming 802.11k/v/r			
OFDMA	~			
Target wake time (TWT)*	✓			
WMM	✓			
Radar Signal Detection and Frequency Hopping (DFS)	✓			
WLAN Security				
Security Mode	WPA-PSK, WPA2-PSK, WPA/WPA2-PSK;			
Blacklist and Whitelist	✓			
Enhanced User Experience				
Wi-Fi Optimization	✓			
Automatic RF adjustment via the platform	✓			
User Isolation	Layer 2 User Isolation			
STA limit	✓			
Removing Low-RSSI STAs	✓			
Configuring STAs' RSSI Threshold	~			
Average Speed Threshold	✓			
Adjusting Sending Rate of Beacon and Probe Response	✓			

Specifications

Software Feature				
Syslog Recording Why Users Lose Connection	~			
Auto Channel and Power Adjustment on Cloud	✓			
RSSI Threshold for STA Access	~			
	Networks			
Quick channel adjustment (auto channel selection)	✓			
Network Access Mode	DHCP Client			
VLAN	✓			
	System			
Cloud Management	✓			
App Management	✓			
App Upgrade	~			
App Restart	✓			
Default Access/Password	✓			
Scheduled Restart	10.44.77.254 The factory status password: admin			
Local Upgrade	✓			
Online Upgrade	✓			
Factory Reset	✓			
WLAN Features				
Frequency Bandwidth	2.4 GHz: 20/40 MHz 5 GHz: 20/40/80 MHz			
Recommended Wi-Fi Coverage Radius	2.4 GHz: 50m, 5 GHz: 150m			
Max. Wi-Fi Coverage Radius	2.4 GHz: 100m, 5 GHz: 300m			



WLAN Features

Operation Frequency Bands 802.11b/g/n/ax: 2.400 GHz to 2.483 GHz 802.11a/n/ac: 5.150 GHz to 5.350 GHz 802.11a/n/ac/ax: 5.470 GHz to 5.725 GHz , 5.725 GHz to 5.850 GHz

country-specific restrictions apply

Receive Sensitivity

		<i>1</i>	
_			
	_		

LED Indicator 3 × System LED Indicator

Buttons 1 × Reset Button

Dimensions (W x D x H) 200 mm × 220 mm × 166 mm (Without Mounting Bracket)

Weight 1.2 kg (Without Mounting Bracket)

Power

Power Supplies

IEEE 802.3at PoE

DC 12V/1.5A

Power Consumption ≤ 18W

DC Port Dimensions Outer Diameter: 5.5 mm Inner Diameter: 2.1 mm Length: 10 mm

Environmental

Operating Temperature -30°C to 65°C

Storage Temperature -40°C to 85°C

Operating Humidity 0% to 100% (Noncondensing)

Storage Humidity 0% to 100% (Noncondensing)

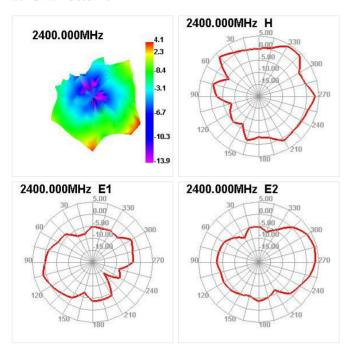
IP(Ingress Protection) IP68

Port Surge 4 kV

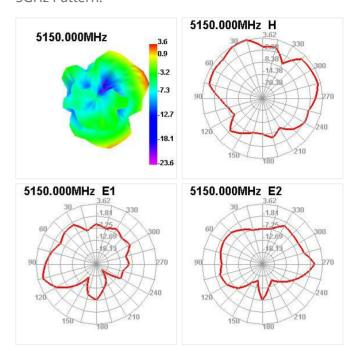
MTBF >250000H

Antenna Schematic

2.4GHz Pattern:



5GHz Pattern:



Package Contents

Package Dimension (w x d x h)

Package Information	RG-RAP6262(G)
RG-RAP6262(G) Access Point	1
User Manual	1
Pole Clamps	2
Mounting Plate	1
Expansion Bolts (M8*60)	4
M8*20 Screws	2
Cable Glands (Pre-installed)	2
Connecting Rod (Pre-installed)	1
Warranty Card	1
Package Weight	2.94 kg

466 mm x 257 mm x 217 mm



Redefine your easy network

Copyright ©2000-2023 Ruijie Networks Co., Ltd. All rights reserved.

No part of this document may be reproduced or transmitted in any form or any means without prior written consent of Ruijie Networks Co., Ltd.

Notice

This content is applicable only to regions outside the China mainland. Ruijie Networks Co., Ltd. reserves the right to interpret this content.

The information contained herein is subject to change without notice. Nothing herein should be construed as constituting an additional warranty. Ruijie Networks Co., Ltd. shall not be liable for technical or editorial errors or omissions contained herein.



Ruijie Networks Co., Ltd.
Building 19, Juyuanzhou Industrial Park, No.618 Jinshan
Road, Cangshan District, Fuzhou, Fujian, China
Website: https://www.ruijienetworks.com